# **Evidence of Performance**

Airborne sound insulation of building components **Test Report** No. 13-002624-PR01 (PB 2-H01-04-en-01)



SAINT-GOBAIN POLSKA Sp.Z.o.o. ODDZIAL GLASSOLUTIONS

ul. Koleiowa 1 32-312 Jaroszowiec Poland

Product	Insulating glass unit
Designation	SGG Climaplus Acoustic
Overall dimension (wxh)	1,230 mm × 1,480 mm
Configuration	66.2 LSG-Acoustic/16/10
Gas filling	Argon
Area related mass	55.9 kg/m²
Specials	-/-

Weighted sound reduction index R<sub>w</sub> Spectrum adaptation terms C and C<sub>tr</sub>



 $R_w(C; C_{tr}) = 44 (-1; -4) \text{ dB}$ 

ift Rosenheim 08.11.2013

Dr. Joachim Hessinger, Dipl.-Phys. Head of Testing Department **Building Physics** 

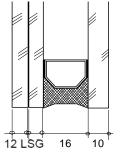
Markus Schramm, M.Eng., Dipl.-Ing. (FH) Operating Testing Officer



EN ISO 10140-1: 2010 +A1:2012 EN ISO 10140-2: 2010 EN ISO 717-1: 2013

13-002624-PR01 (PB 2-H01-04-de-01) dated 08th of November 2013

#### Representation



Instructions for use

This test report serves to demonstrate the airborne sound insulation of a building component.

Applicable for Germany R<sub>w</sub> corresponds R<sub>w,P</sub> for DIN 4109 Annex 1 Table 40

#### Validity

The data and results given relate solely to the tested and described specimen.

Testing the sound insulation does not allow any statement to be made on any further characteristics of the present construction regarding performance and quality.

#### Notes on publication

The ift Guidance Sheet "Conditions and Guidance for the Use of ift Test Documents" applies.

The cover sheet can be used as abstract.

# Contents

The test report contains a total of 7 pages:

- Object
- Procedure
- 3 Detailed results
- 4 Instructions for use Data sheet (1 page)

Geschäftsführer: Dr. Jochen Peichl Prof. Ulrich Sieberath Theodor-Gietl-Str. 7 - 9 D-83026 Rosenheim

Tel.: +49 (0)8031/261-0 Fax: +49 (0)8031/261-290 www.ift-rosenheim.de

Sitz: 83026 Rosenheim AG Traunstein, HRB 14763 Sparkasse Rosenheim

Kto. 3822 BLZ 711 500 00

**Building Acoustics** 

Anerkannte Stelle Notified Body 0757 PÜZ-Stelle: BAY 18



Evidence of Performance Page 2 of 7

Airborne sound insulation of building components

Test Report 13-002624-PR01 (PB 2-H01-04-en-01) dated 08.11.2013

Client SAINT-GOBAIN POLSKA Sp.Z.o.o.

ODDZIAL GLASSOLUTIONS, 32-312 Jaroszowiec (Poland)



# 1 Object

# **1.1 Description of test specimen** (All dimensions in mm)

Component Insulating glass unit

Product designation SGG Climaplus Acoustic Overall dimensions (w x h) 1,230 mm  $\times$  1,480 mm Visible Size (w x h) 1,200 mm  $\times$  1,450 mm

**Total Thickness** 

On the edge 39.4 mm
In the middle of pane 40.2 mm
Area related mass kg/m² 55.9 kg/m²

Configuration 66.2 LSG-Acoustic/16/10

Configuration of laminated glass 6 mm Float – 0.76 mm Acoustic film – 6 mm Float

Type / Manufacturer of interlayer Stadip-Silence, Sekisui

Temperature of pane in ℃ 19℃

Spacer

Material Aluminium

Manufacturer Alu-Pro, A155NE6PCAC

Edge seals Two planes, Total width 10-11 mm
External Type 4050/4051, A 0421613-s B 913164925

Manufacturer FENZ

Internal Type Butylver, 4068-F, 0408773

Manufacturer FENZI Edge cover 4-5 mm

Gas filling in cavity According to Analysis at **ift** 

Type of gas Argon Volume in % 95 %

The description is based on inspection of the test specimen at **ift** Laboratory for Building Acoustics. Item designations / numbers as well as material specifications were provided by the client.

# 1.2 Mounting in test rig

Test rig Window test rig with suppressed flanking transmission acc. to

EN ISO 10140-5: 2010; the test rig includes a 5 cm continuous acoustic break which is sealed in the test opening with closed-

cell permanently resilient sealant.

Mounting of test specimen Test specimen mounted by ift Laboratory for Building Acous-

tics.

Mounting conditions The unit was fitted at a distance of 5 mm into a wooden frame

of 25 mm x 25 mm cross section. The cavity between test rig

Evidence of Performance Page 3 of 7

Airborne sound insulation of building components

Test Report 13-002624-PR01 (PB 2-H01-04-en-01) dated 08.11.2013

Client SAINT-GOBAIN POLSKA Sp.Z.o.o.

ODDZIAL GLASSOLUTIONS, 32-312 Jaroszowiec (Poland)



and glazing beads was completely filled with plastic sealant

type Perennator 2001 S grey.

Mounting position according to EN ISO 10140-1:2010+A1:2012 Annex D

Preparation Storage of the glazing one day before testing in the test rig for

conditioning.

# 2 Procedure

# 2.1 Sampling

Sampling The samples were selected by the client

Quantity 1

Manufacturer SAINT-GOBAIN POLSKA Sp.Z.o.o.

Date of manufacture / 17-18.09.2013

Date of sampling

Production line Not specified
Responsible for sampling Mrs. Pustuł, Anna

Delivery at **ift** 10th of October 2013 by the client via forwarding agency

ift registration number 35695/2

#### 2.2 Process

**Basis** 

EN ISO 10140-1:2010 + A1 : 2012 Acoustics; Laboratory measurement of sound insulation

of building elements - Part 1: Application rules for specific prod-

ucts (ISO 10140-1:2010+Amd.1:2012)

EN ISO 10140-2:2010 Acoustics; Laboratory measurement of sound insulation of

building elements - Part 2: Measurement of airborne sound in-

sulation (ISO 10140-2:2010)

EN ISO 717-1: 2013 Acoustics; Rating of sound insulation in buildings and of build-

ing elements - Part 1: Airborne sound insulation

Corresponds to the national German standard/s:

DIN EN ISO 10140-1:2012-05, DIN EN ISO 10140-2:2010-12 and DIN EN ISO 717-1 : 2013-06

Procedure and scope of measurement are in conformity with the principles of the Working Group of sound insulation testing bodies approved by the national building supervisory authorities in cooperation with the standardization committee NA 005-55-75-AA (subcommittee UA 1 - DIN 4109).

Airborne sound insulation of building components

13-002624-PR01 (PB 2-H01-04-en-01) dated 08.11.2013

SAINT-GOBAIN POLSKA Sp.Z.o.o. Client

ODDZIAL GLASSOLUTIONS, 32-312 Jaroszowiec (Poland)



Boundary conditions As specified by the standard

Deviation There are no deviations from the test method/s and/or test con-

ditions.

Test noise Pink noise

Measuring filter One-third-octave band filter

Measurement limits

Low frequencies The dimensions of the receiving room full fills the recommended

> size for testing in the frequency range from 50 Hz to 80 Hz as per EN ISO 10140-4:2010 Annex A (informative). A moving

loudspeaker was used.

Background noise level The background noise level in the receiving room was deter-

mined during measurement and the receiving room level L2 cor-

rected by calculation as per EN 10140-4: 2010 Clause 4.3.

Maximum sound insulation The maximum sound insulation of the test set-up was at least

15 dB higher than the measured sound reduction index of the

test specimen.

Not corrected by calculation.

Measurement of

reverberation time Arithmetical mean: two measurements each of 2 loudspeaker

and 3 microphone positions (a total of 12 independent meas-

urements).

 $A = 0.16 \cdot \frac{V}{T} \text{ m}^2$ Measurement equation A

Measurement of sound level

difference Minimum of 2 loudspeaker positions and rotating microphones.

 $R = L_1 - L_2 + 10 \cdot \lg \frac{S}{A} \text{ in dB}$ Measurement equation R

KEY

Equivalent absorption area in m<sup>2</sup> Sound pressure level source room in dB

Sound pressure level receiving room in dB

Sound reduction index in dB

R T Reverberation time in s Volume of receiving room in m<sup>3</sup>

Testing area of the specimen in m<sup>2</sup>

Evidence of Performance Page 5 of 7

Airborne sound insulation of building components

Test Report 13-002624-PR01 (PB 2-H01-04-en-01) dated 08.11.2013

Client SAINT-GOBAIN POLSKA Sp.Z.o.o.

ODDZIAL GLASSOLUTIONS, 32-312 Jaroszowiec (Poland)



# 2.3 Test equipment

Device	Туре	Manufacturer
Integrating sound meter	Type Nortronic 840	Norsonic-Tippkemper
Microphone preamplifiers	Type 1201	Norsonic-Tippkemper
Microphone unit	Type 1220	Norsonic-Tippkemper
Calibrator	Type 1251	Norsonic-Tippkemper
Dodecahedron loudspeakers	Type 229, 96 Ohm	Norsonic-Tippkemper
Amplifier	Type 235, 100 W	Norsonic-Tippkemper
Rotating microphone boom	Type 231-N-360	Norsonic-Tippkemper

The **ift** Laboratory for Building Acoustics participates in comparative measurements at the Physikalisch-Technische Bundesanstalt (PTB) in Braunschweig every three years, the last one was in April 2010. The sound level meter used, Series No. 17848, was calibrated by the Dortmund Eichamt (calibration agency) on 19th of January 2012. The calibration is valid until 31st of December 2014. The sound level meter used was DKD calibrated by the company Norsonic Tippkemper (DKD - Deutscher Kalibrierdienst "German Calibration\_Service") on 25th of March 2013.

# 2.4 Testing

Date 28th of October 2013

Operating testing officer Markus Schramm

## 3 Detailed results

The values of the measured sound reduction index of the tested Insulating glass unit are plotted as a function of frequency in the annexed data sheet and tabled.

As per EN ISO 717-1 the weighted sound reduction index  $R_{\rm w}$  and the spectrum adaptation terms C and  $C_{\rm tr}$  for the frequency range 100 Hz to 3150 Hz obtained by calculation are as follows:

$$R_w$$
 (C;C<sub>tr</sub>) = 44 (-1;-4) dB

According to EN ISO 717-1 the following additional spectrum adaptation terms are obtained

$C_{50-3,150} =$	-1 dB	$C_{100-5,000} =$	0 dB	$C_{50-5,000} =$	0 dB
$C_{tr,50-3,150} =$	-5 dB	$C_{tr,100-5,000} =$	-4 dB	$C_{tr,50-5,000} =$	-5 dB

Evidence of Performance Page 6 of 7

Airborne sound insulation of building components

Test Report 13-002624-PR01 (PB 2-H01-04-en-01) dated 08.11.2013

Client SAINT-GOBAIN POLSKA Sp.Z.o.o.

ODDZIAL GLASSOLUTIONS, 32-312 Jaroszowiec (Poland)



## 4 Instructions for use

## 4.1 Test value

**Basis** 

DIN 4109:1989-11 Sound insulation in buildings, requirements and verifications DIN 4109 Bbl1/A1:2003-09 Sound insulation in buildings, examples and calculation methods correction A1

For verification of sound insulation according to DIN 4109: Annex 1 : A1:2003-09, Table 40 the weighted sound reduction index  $R_w$  corresponds to the test value  $R_{w,P,\;GLASS}$ .

 $R_{w.P. GLASS} = 44 dB$ 

# 4.2 Laminated glass

The sound reduction of laminated glass depends on the temperature of the environment. If the temperature is lower than the test temperature the sound reduction index may be reduced.

# 4.3 Test standards

The standard series EN ISO 10140:2010 supersedes those, until the respective date, applicable parts of the standards series EN ISO 140 which describe laboratory tests. According to the two standard series, the test methods are identical.

ift Rosenheim Laboratory for Building Acoustics 08.11.2013

# Sound reduction index according to ISO 10140 - 2

Laboratory measurements of airborne sound insulation of building components

Client:: SAINT-GOBAIN POLSKA Sp.Z.o.o.

ODDZIAL GLASSOLUTIONS, 32-312 Jaroszowiec Poland

Product designation SGG Climaplus Acoustic



#### Design of test specimen

Insulating glass unit

Overall dimensions 1,230 mm x 1,480 mm
Pane configuration 66.2 LSG-Acoustic/16/10

Filling in cavity Argon
Area related mass 55.9 kg/m²
Pane temperature 19℃

Test date 28th of October 2013 Test surface S  $1.25 \text{ m} \times 1.50 \text{ m} = 1.88 \text{ m}^2$ Test rig as per EN ISO 10140-5 Partition wall Double-leaf concrete wall

Test noise pink noise

Volumes of test rooms  $V_S = 109.9 \text{ m}^3$ 

 $V_R = 101.3 \text{ m}^3$ 

Maximum sound reduction index

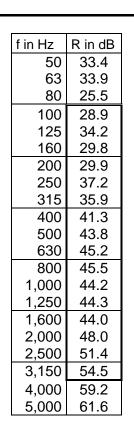
 $R_{w,max} = 62 \text{ dB}$  (related to test surface)

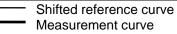
Mounting conditions

Glass mounted in test opening and held on both sides by glazing beads (25 mm × 25 mm); glass edge sealed on both sides with plastic sealant

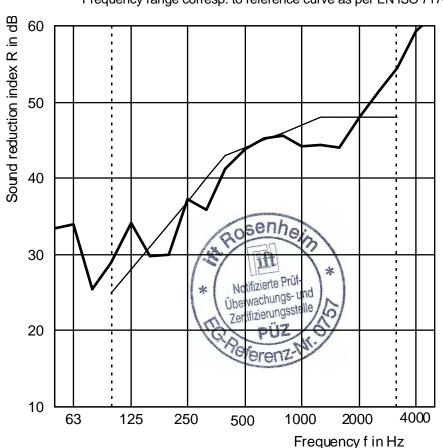
Climate in test rooms 20 ℃ / 55 % RH

Static air pressure 956 hPa





Frequency range corresp. to reference curve as per EN ISO 717-1



Rating according to EN ISO 717-1 (in third octave bands):

 $R_w$  (C;C<sub>tr</sub>) = 44 (-1;-4) dB  $C_{50-3,150}$  = -1 dB;  $C_{100-5,000}$  = 0 dB;  $C_{50-5,000}$  = 0 dB  $C_{tr,50-3,150}$  = -5 dB;  $C_{tr,100-5,000}$  = -4 dB;  $C_{tr,50-5,000}$  = -5 dB

Test report no.: 13-002624-PR01 (PB 2-H01-04-en-01)

Page 7 of 7, Data Sheet no. 1

ift Rosenheim

Laboratory for Building Acoustics

8. November 2013

Plalus Il

M.Eng., Dipl. Ing. (FH) Markus Schramm Operating testing officer