Evidence of performance

Airborne sound insulation of building elements

Test Report No. 13-001521-PR01 (PB 12-H01-04-en-01)



SAINT-GOBAIN POLSKA Sp.Z.o.o. **ODDZIAL GLASSOLUTIONS**

ul. Koleiowa 1 32-312 Jaroszowiec Poland

Product	Insulating glass unit
Designation	SGG Climaplus
External dimension (W x H)	1230 mm × 1480 mm
Configuration	6/15/3/16/4
Gas filling	Argon
Area related mass	32.4 kg/m²
Specials	-/-

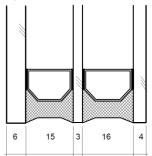
Basis

EN ISO 10140-1: 2010 +A1:2012 EN ISO 10140-2: 2010 EN ISO 717-1: 1996+A1:2006

13-001521-PR01 (PB 12-H01-04-de-01) dated 26th of June

2013.

Representation



Instructions for use

This test report serves to demonstrate the airborne sound insulation of a building element.

Applicable for Germany

 R_w corresponds to $R_{w,P}$ for DIN 4109 Annex 1 table 40

Validity

The data and results given relate solely to the tested and described specimen.

regarding performance and quality.

Testing the sound insulation does not allow any statement to be made on further characteristics of the present construction

Notes on publication

The ift Guidance Sheet "Conditions and Guidance for the Use of ift Test Documents" applies. The cover sheet can be used as abstract

Contents

The test report contains a total of 7 pages:

- 1 Object
- Procedure
- Detailed results
- 4 Instructions for use Data sheet (1 page)

Weighted sound reduction index R_w Spectrum adaptation terms C and Ctr



 $R_w(C; C_{tr}) = 37 (-2; -7) \text{ dB}$

ift Rosenheim 03.07.2013

Dr. Joachim Hessinger, Dipl.-Phys. **Head of Testing Department Building Physics**

Till Stübben, Dipl.-Ing. (FH) Operating Testing Officer **Building Acoustics**

Test Report 13-001521-PR01 (PB 12-H01-04-en-01) dated 03.07.2013

Client SAINT-GOBAIN POLSKA Sp.Z.o.o.

ODDZIAL GLASSOLUTIONS, 32-312 Jaroszowiec (Poland)



1 Object

1.1 Description of test specimen (All dimensions in mm)

ComponentInsulating glass unitProduct designationSGG ClimaplusExternal dimension (W x H)1230 mm x 1480 mmVisible Size (W x H)1200 mm x 1450 mm

Total Thickness

On the edge 44.6 mm
In the middle of pane 44.8 mm
Area related mass kg/m² 32.4 kg/m²
Configuration 6/15/3/16/4

Pane temperature in ℃ 25℃

Spacer

Material Aluminium Manufacturer Alu-Pro

Edge seals Two planes, total width 10-11 mm external Type 13818240837/5, 23818380109

Manufacturer IGK internal Type 0307063 Manufacturer Fenzi

Edge cover 3-4 mm
Gas filling in cavity acc. to Analysis at **ift**

Type of gas Argon

Volume in % SZR 1: 94 %, SZR 2: 98

The description is based on inspection of the test specimen at **ift** Laboratory for Building Acoustics. Article designations / numbers as well as material specifications were given by the client.

1.2 Mounting in test rig

Test rig Window test rig with suppressed flanking transmission acc. to

EN ISO 10140-5: 2010; the test rig includes a 5 cm continuous acoustic break which is sealed in the test opening with elastic

sealant.

Mounting of test specimen Test specimen mounted by ift Laboratory for Building Acous-

tics.

Mounting conditions The unit was fitted at a distance of 5 mm into a wooden frame

of 25 mm x 25 mm cross section. The cavity between test rig and glazing beads was completely filled with plastic sealant

type Perennator 2001 S grey.

Mounting position according to EN ISO 10140-1:2010+A1:2012 Annex D

Test Report 13-001521-PR01 (PB 12-H01-04-en-01) dated 03.07.2013

Client SAINT-GOBAIN POLSKA Sp.Z.o.o.

ODDZIAL GLASSOLUTIONS, 32-312 Jaroszowiec (Poland)



Preparation Storage of the glazing one day before testing in the test rig for

conditioning.

2 Procedure

2.1 Sampling

Sampling The samples were selected by the client

Quantity 1

Manufacturer SAINT-GOBAIN POLSKA Sp.Z.o.o.

Date of manufacture / 6th of June 2013

date of sampling

Responsible for sampling Mrs. Seweryn, Anna

Delivery at **ift** 11th of June 2013 by the client via forwarding agency

ift registration number 34866/12

2.2 Process

Basis

EN ISO 10140-1:2010 + A1: 2012 Acoustics; Laboratory measurement of sound insulation

of building elements - Part 1: Application rules for specific prod-

ucts (ISO 10140-1:2010+Amd.1:2012)

EN ISO 10140-2:2010 Acoustics; Laboratory measurement of sound insulation of

building elements - Part 2: Measurement of airborne sound in-

sulation (ISO 10140-2:2010)

EN ISO 717-1: 1996 + A1:2006 Acoustics; Rating of sound insulation in buildings and of

building elements - Part 1: Airborne sound insulation

Corresponds to the national German standard:

DIN EN ISO 10140-1:2012-05, DIN EN ISO 10140-2:2010-12 and DIN EN ISO 717-1 :

2006-11

Procedure and scope of measurement are in conformity with the principles of the Working Group of sound insulation testing bodies approved by the national building supervisory authorities in cooperation with the standardization committee NA 005-55-75-AA (subcommittee UA 1 - DIN 4109).

Boundary conditions As required in the standard.

Deviation There are no deviations from the test procedure and/or test

conditions.

Test noise Pink noise

Measuring filter One-third-octave band filter

Measurement limits

Test Report 13-001521-PR01 (PB 12-H01-04-en-01) dated 03.07.2013

Client SAINT-GOBAIN POLSKA Sp.Z.o.o.

ODDZIAL GLASSOLUTIONS, 32-312 Jaroszowiec (Poland)



Low frequencies The dimensions of the receiving room full fills the recommended

size for testing in the frequency range from 50 Hz to 80 Hz as per EN ISO 10140-4:2010 Annex A (informative). A moving

loudspeaker was used.

Background noise level The background noise level in the receiving room was deter-

mined during measurement and the receiving room level L_2 cor-

rected by calculation as per EN 10140-4: 2010 Clause 4.3.

Maximum sound insulation The Maximum sound insulation of the test set-up was at least

15 dB higher than the measured sound reduction index of the

test specimen. Not corrected by calculation.

Measurement of

reverberation time arithmetical mean: two measurements each of 2 loudspeaker

and 3 microphone positions (total of 12 independent measure-

ments).

Measurement equation A $A = 0.16 \cdot \frac{V}{T} \text{ m}^2$

Measurement of sound level

difference Minimum of 2 loudspeaker positions and rotating microphones.

Measurement equation R = $L_1 - L_2 + 10 \cdot \lg \frac{S}{A}$ in dB

KEY

A Equivalent absorption area in m²

L₁ Sound pressure level source room in dB

L₂ Sound pressure level receiving room in dB

R Sound reduction index in dB

T Reverberation time in s

V Volume of receiving room in m³

S Testing area of the specimen in m²

2.3 Test equipment

Device	Туре	Manufacturer Norsonic-Tippkemper
Integrating sound meter	Type Nortronic 840	
Microphone preamplifiers	Type 1201	Norsonic-Tippkemper
Microphone unit	Type 1220	Norsonic-Tippkemper
Calibrator	Type 1251	Norsonic-Tippkemper
Dodecahedron loudspeakers	Type 229, 96 Ohm	Norsonic-Tippkemper
Amplifier	Type 235, 100 W	Norsonic-Tippkemper
Rotating microphone boom	Type 231-N-360	Norsonic-Tippkemper

The **ift** Laboratory for Building Acoustics participates in comparative measurements at the Physikalisch-Technische Bundesanstalt (PTB) in Braunschweig every three years, the last

Test Report 13-001521-PR01 (PB 12-H01-04-en-01) dated 03.07.2013

Client SAINT-GOBAIN POLSKA Sp.Z.o.o.

ODDZIAL GLASSOLUTIONS, 32-312 Jaroszowiec (Poland)



one was in April 2010. The sound level meter used, Series No. 17848, was calibrated by the Dortmund Eichamt (calibration agency) on 19 January 2012. The calibration is valid until 31 December 2014.

2.4 Testing

Date 19th of June 2013

Operating Testing Officer Till Stübben

3 Detailed results

The values of the measured sound reduction index of the tested Insulating glass unit are plotted as a function of frequency in the annexed data sheet and tabled.

As per EN ISO 717-1 the weighted sound reduction index R_w and the spectrum adaptation terms C and C_{tr} for the frequency range 100 Hz to 3150 Hz obtained by calculation are as follows:

$$R_w$$
 (C;C_{tr}) = 37 (-2;-7) dB

According to EN ISO 717-1 the following additional spectrum adaptation terms are obtained

4 Instructions for use

4.1 Test value

Basis

DIN 4109:1989-11 Sound insulation in buildings, requirements and verifications

Basis

DIN 4109 Bbl1/A1:2003-09 Sound insulation in buildings, examples and calculation methods correction A1

For verification of sound insulation according to DIN 4109, Annex 1 : A1:2003-09, table 40a the weighted sound reduction index R_w corresponds to the test value $R_{w,P,\;GLASS}$

$$R_{w,P,GLASS} = 37 dB$$

Test Report 13-001521-PR01 (PB 12-H01-04-en-01) dated 03.07.2013

Client SAINT-GOBAIN POLSKA Sp.Z.o.o.

ODDZIAL GLASSOLUTIONS, 32-312 Jaroszowiec (Poland)



4.2 Test standards

The standard series EN ISO 10140:2010 supersedes those, until the respective date, applicable parts of the standards series EN ISO 140 which describe laboratory tests. According to the two standard series, the test methods are identical.

ift Rosenheim Laboratory for Building Acoustics 03.07.2013

Sound reduction index according to ISO 10140 - 2

Laboratory measurements of airborne sound insulation of building elements

SAINT-GOBAIN POLSKA Sp.Z.o.o. Client:

ODDZIAL GLASSOLUTIONS, 32-312 Jaroszowiec (Poland)



Product designation SGG Climaplus

Design of test specimen

Insulating glass unit

External dimension 1230 mm × 1480 mm

Pane configuration 6/15/3/16/4 Filling in cavity Argon Area related mass 32.4 kg/m² Pane temperature in 25℃

Test surface S 1.25 m × 1.50 m = 1.88 m² Test ria as per EN ISO 10140-5 Partition wall Double-leaf concrete wall

19th of June 2013

pink noise Test noise

Volumes of test rooms $V_S = 109.9 \text{ m}^3$

 $V_E = 101.3 \text{ m}^3$

Maximum sound reduction index

 $R_{w,max} = 62 \text{ dB (related to test surface)}$

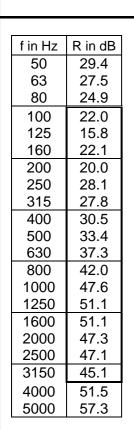
Mounting conditions

Test date

Glass mounted in test opening and held on both sides by glazing beads (25 mm x 25 mm); glass edge sealed on both sides with plastic sealant

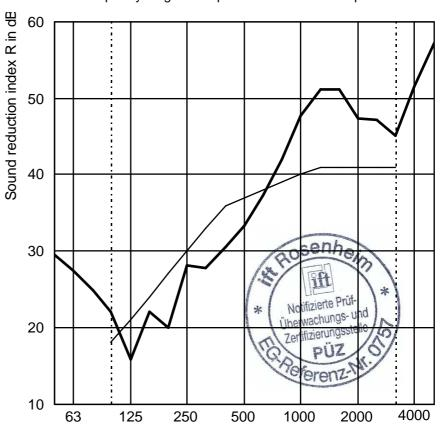
Climate in test rooms 25 ℃ / 60 % RF

Static air pressure 959 hPa



Shifted reference curve Measurement curve

Frequency range corresp. to reference curve as per EN ISO 717-1



Rating according to EN ISO 717-1 (in third octave bands):

 $R_w(C;C_{tr}) =$ 37 (-2;-7) dB $C_{50-3150} =$ -2 dB; $C_{100-5000} = -1$ dB; $C_{50-5000}$

-7 dB; $C_{tr,100-5000} = -7$ dB; $C_{tr,50-5000} = -7$ dB $C_{tr,50-3150} =$

Test report No.: 13-001521-PR01 (PB 12-H01-04-en-01)

Page 7 of 7, Data Sheet No. 12

ift Rosenheim

Laboratory for Building Acoustics

3. Juli 2013

Dipl. Ind. (FH) Till Stübben Operating Testing Officer

Frequency f in Hz